Briefing Note

To: Directors/Leadership Team /Cabinet



Date: November 2022

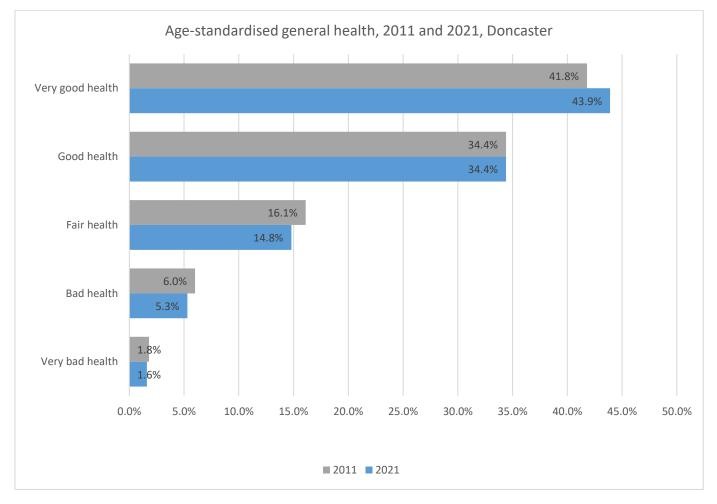
Subject: Census First Release

Purpose

To provide an outline of the First Topic summary of the Census – Health, Disability and Unpaid Care.

<u>Health</u>

In Doncaster the proportion of people reporting very good health increased to 43.9% (136,540) in 2021 (from 41.8%, 131,738, in 2011). There was a similar proportion but larger number of people reporting good health, 34.4% (105,090) in 2021 (from 34.4%, 102,983 in 2011). Whereas there were decreases in the proportion of people reporting fair health (from 16.1% (45,748) in 2011, to 14.8% (45,337) in 2021), bad health (from 6.0% (16,982) in 2011, to 5.3% (16,192) in 2021) and very bad health (from 1.8% (4,951) in 2011, to 1.6% (4,945) in 2021).



In Yorkshire and Humber there was an increase in the proportion of people reporting very good health, from 43.4% in 2011, up to 45.3% in 2021.

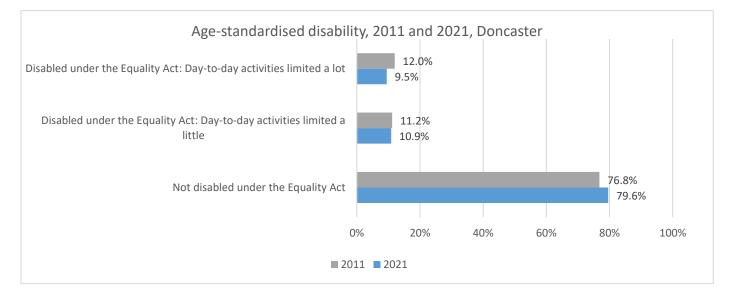
Finningley had the highest proportion of people reporting very good health (51.1%). Conisbrough had the highest proportion of people reporting very bad health (2.3%).

	General health by	ward, 2021		
Adwick le Street & Carcroft	43.6%	33.0%	15.6%	6.0% 1.8%
Armthorpe	43.3%	34.5%	15.3%	5.2% 1.7%
Balby South	41.1%	35.2%	15.8%	5.7% 2.2%
Bentley	43.6%	34.2%	14.7%	5.7% 1.8%
Bessacarr	46.0%	34.3%	13.9%	<mark>4.5%</mark> 1.3%
Conisbrough	42.8%	31.6%	16.2%	<mark>7.1%</mark> 2.3%
Edenthorpe & Kirk Sandall	47.9%	34.5%	12.7%	<mark>3.8%</mark> 1.2%
Edlington & Warmsworth	41.9%	35.0%	15.8%	5.8% 1.5%
Finningley	51.1%	33.1%	11.5%	5 <mark>3.2%</mark> 1.1%
Hatfield	41.8%	35.9%	15.3%	5.6% 1.5%
Hexthorpe & Balby North	45.1%	33.6%	14.2%	5.5% 1.6%
Mexborough	41.7%	33.4%	16.9%	6.3% 1.8%
Norton & Askern	43.7%	34.4%	15.0%	5.3% 1.6%
Roman Ridge	44.6%	35.4%	14.4%	<mark>4.4%</mark> 1.3%
Rossington & Bawtry	44.6%	33.8%	14.7%	5.1% 1.8%
Sprotbrough	48.6%	33.8%	13.0%	<mark>3.6%</mark> 1.0%
Stainforth & Barnby Dun	42.4%	33.0%	16.4%	6.4% 1.8%
Thorne & Moorends	41.9%	33.8%	16.2%	6.2% 1.9%
Tickhill & Wadworth	49.3%	33.7%	12.4%	<mark>3.6%</mark> 1.0%
Town	44.4%	35.3%	13.9%	<mark>4.8%</mark> 1.5%
Wheatley Hills & Intake	43.0%	34.9%	14.7%	5.6% 1.8%
0%	10% 20% 30% 40% ■ Very good health ■ Good health ■ Fair he	50% 60% 70% alth Bad health Very bad health	80% 90%	100%

Disability

In Doncaster, in 2021, a smaller proportion and a smaller number of people were disabled (20.4%, 62,418),

compared with 2011 (23.2%, 65,535).

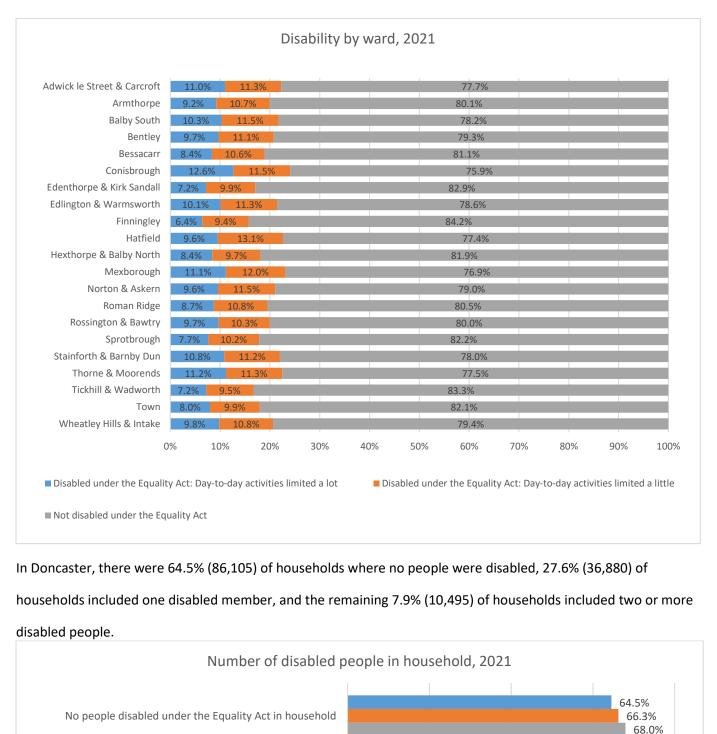


In Yorkshire and Humber, there was a decrease in the proportion of people who were disabled, from 20.4% in 2011

down to 18.9% in 2021.

Finningley had the lowest proportion of disabled people (15.8%). Conisbrough had the highest proportion of disabled

people (24.1%).



1 person disabled under the Equality Act in household

2 or more people disabled under the Equality Act in household

Doncaster Vorkshire and The Humber England

0%

7.9%

20%

7.0% 6.6% 27.6%

26.8% 25.4%

40%

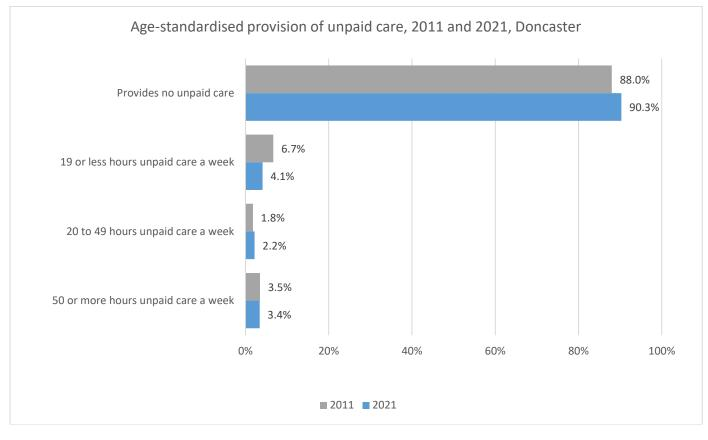
60%

80%

Unpaid care

In Doncaster an estimated 28,132 usual residents aged 5 years and over provided unpaid care in 2021, this is an age-

standardised proportion of 9.7%, a decrease from 12.0% in 2011.

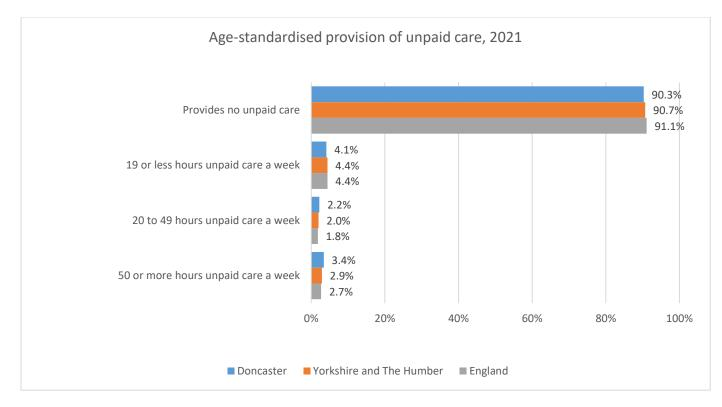


The proportion of people providing 19 or less hours of unpaid care a week decreased from 6.7% (18,918) in 2011 to 4.1% (11,845) in 2021.

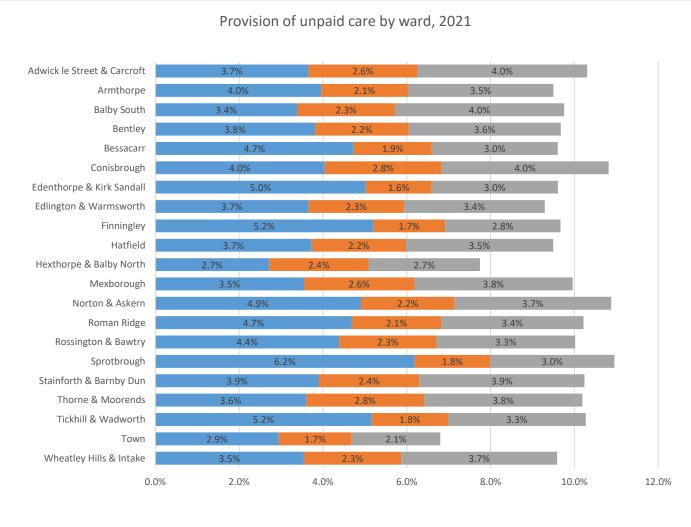
The proportion of people who provided 20 to 49 hours of unpaid care a week increased from 1.8% (5,027) in 2011 to 2.2% (6,468) in 2021.

The proportion of people who provided 50 or more hours of unpaid care a week decreased slightly although the number of people increased, from 3.5% (9,419) in 2011 to 3.4% (9,819) in 2021.

In Yorkshire and Humber 9.3% of people provided any amount of unpaid care. The proportion of people providing 19 or less hours of unpaid care was 4.4%, for those providing 20 to 49 hours a week (2.0%) and the proportion of people provided 50 or more hours of unpaid care a week was 2.9%.



Sprotbrough (11.0%) had the largest proportion of residents providing any amount of unpaid care. Town had the lowest proportion of residents (6.8%).



19 hours or less unpaid care a week

20 to 49 hours unpaid care a week

■ 50 or more hours unpaid care a week

Looking more closely at the hours of unpaid care provided in a typical week, the largest proportions of people providing 19 hours or less unpaid care a week lived in the Sprotbrough (6.2%). The smallest proportion lived in Hexthorpe & Balby North (2.7%).

A larger proportion of people in Thorne & Moorends (2.8%) provided 20 to 49 hours of unpaid care a week compared with other Doncaster wards. The smallest proportion was in Edenthorpe & Kirk Sandall (1.6%). The largest proportion of people providing 50 or more hours of unpaid care a week were in the wards of Adwick le Street & Carcroft, Balby South and Conisbrough (4.0%), and the smallest proportion was in Town (2.1%).